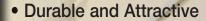
# COLUMN COVERS

MANUFACTURED BY C.R. LAURENCE COMPANY

05 58 00/CRL BuyLine 8838



- Available Round, Square and Elliptical
- Choice of Three Attaching Systems
- Panel Options Include: Aluminum Composite, Metal Composite, and Solid Metal





### **CRL COLUMN COVERS**

- Versatile Wet or Dry Systems That Include All Bracketing, Angles, Trims, and Clips
- Expertly Manufactured to Your Specifications
- High Quality Craftsmanship and the Latest Technology Available
- Available in Stainless Steel, Aluminum, Bronze, Brass, Aluminum Composite, and Metal Composite

CRL Panel Systems provide a variety of options for exciting new design expression. Flexible in both available sizes and shapes, their panels are ideal for use as column cover cladding, for incorporation into a curtainwall system, or for ceiling and wall panels. All are custom designed and manufactured at their Los Angeles manufacturing facility using the latest technology and machinery to produce an elegant and efficient panel system to meet your needs. For additional information on Column Covers see the following pages, or contact CRL Technical Sales at (800) 421-6144 in the U.S., (877) 421-6144 from Canada, or (323) 588-1281 International. Ask for Ext. 7770. You can also e-mail them through their web site at **crlaurence.com**. From the home page click on Contact Us, and then click on Technical Sales for Architectural Metals Products.



### **Round Column Covers**

- Two, Three and Four Panel Configurations
- Three Attaching Systems to Choose From
- Panel Options Include: Aluminum Composite, Metal Composite, and Solid Metal

CRL Round Column Covers are available in three attaching systems; Standard Wet Seal, Deluxe Wet Seal and Premier Dry Seal. Columns can be fabricated in two, three or four panel configurations to best suit the installation. Several material options are available, but are predicated on the diameter of the column. Aluminum Composite Sheet, Metal Composite Sheet and Solid Metal Sheet make up the panel material options. Columns can be fabricated up to 156" (3.9 m) in length, after that intermediate seams are required. Depending on what type of column you are attaching to (Round, Square or "I" Beam), various mounting options are available.



### Round Column Cover Configurations

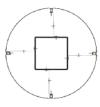
#### 2 Panels Opposing Minimum Diameter 14" (355 mm) Maximum Diameter 38" (965 mm)



3 Panels Staggered Minimum Diameter 14" (355 mm) Maximum Diameter 58" (1473 mm)



4 Panels Opposing
Minimum Diameter 36" (914 mm)
Maximum Diameter 78" (1981 mm)



### CRL COLUMN COVERS

### **Square Column Covers**

- Two or Four Panel Configurations
- Three Attaching Systems to Choose From
- Panel Options Include: Aluminum Composite, Metal Composite, and Solid Metal

CRL Square Column Covers are available in three attaching systems; Standard Wet Seal, Deluxe Wet Seal and Premier Dry Seal. Columns can be fabricated in two or four panel configurations to best suit the installation. Several material options are available, but are predicated by the size of the column. Aluminum Composite Sheet, Metal Composite Sheet and Solid Metal Sheet make up the panel material options. Columns can be fabricated up to 156" (3.9 m) in length, after that intermediate seams are required. Depending on what type of column you are attaching to (Round, Square or "I" Beam), various mounting options are available.



### Square Column Cover Configurations

2 Panels Opposing Minimum 8" x 8" (203 x 203 mm) Maximum 30" x 30" (762 x 762 mm)



4 Panels Opposing
Minimum 24" x 24" (610 x 610 mm)
Maximum 60" x 60" (1524 x 1524 mm)



4 Panels Staggered Minimum 24" x 24" (610 x 610 mm) Maximum 48" x 48" (1219 x 1219 mm)



### **Elliptical Column Covers**

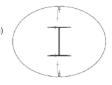
- Durable and Attractive
- Three Attaching Systems to Choose From
- Panel Options Include: Aluminum Composite, Metal Composite, and Solid Metal

CRL Elliptical Column Covers are available in three attaching systems; Standard Wet Seal, Deluxe Wet Seal and Premier Dry Seal. Columns can be fabricated in two or four panel configurations to best suit the installation. Several material options are available, but are predicated on the size of the column. Aluminum Composite Sheet, Metal Composite Sheet and Solid Metal Sheet make up the panel material options. Columns can be fabricated up to 156" (3.9 m) in length, after that intermediate seams are required. Depending on what type of column you are attaching to (Round, Square or "I" Beam), various mounting options are available.

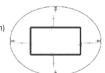


### Elliptical Column Cover Configurations

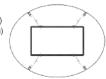
2 Panels Opposing Minimum 20" x 10" (508 x 254 mm) Maximum 48" x 24" (1219 x 610 mm)



4 Panels Opposing Minimum 30" x 48" (762 x 1219 mm) Maximum 96" x 48" (2438 x 1219 mm)



4 Panels Staggered Minimum 30" x 48" (762 x 1219 mm) Maximum 78" x 39" (1981 x 990 mm)



## **MORE CRL PRODUCTS AND INFORMATION**

#### CRL SUNSHADES - 7700/7750 SERIES

An element of sophistication and modern design, CRL Sunshades can transform a drab, expressionless building into a distinct, eve-catching structure.

Each system is custom built to your specifications at CRL's manufacturing facility under strict

standards that have earned CRL many prestigious awards

for engineering excellence. CRL engineers will work with you to create an elegant and functional Sunshade System that is sure to impress.





#### CRL CLADDING SYSTEMS FOR WALLS, CEILINGS, AND CANOPIES

- · Wall Panel Cladding Systems
- Ceiling Panel Systems
- Canopy Panels







### CRL SPIDER FITTINGS

- Spiders for Fin or Post Supported Applications
- . Made of 316 Alloy Stainless Steel in Two Finishes: Brushed or Polished Stainless
- For Use With 3/8", 1/2" and 13/16" Tempered Glass

#### TYPICAL APPLICATIONS:

- Malls Atriums Museums
- Airports Hotels Railings

#### FOR MORE INFORMATION ON OTHER CRL PRODUCTS SEE SWEET'S SECTIONS:

05 73 00/CRL-5341 STRUCTURAL HEAVY GLASS RAILING

07 42 00/CRL-8840 **ROOFING AND SIDING PANELS** 

08 42 00/CRL-1676 **ENTRANCES & STOREFRONTS** 

08 42 00/CRM-4545 **ENTRANCES & STOREFRONTS:** Facilities & Owners

08 44 26.11/CRL-8621 STRUCTURAL GLASS CURTAIN WALLS

08 56 59/CRL-4964 SERVICE WINDOWS

08 71 00/CRL-3069

DOOR HARDWARE

08 71 00.14/CRL-7154 STACKING PARTITION SYSTEMS

10 28 19/CRL-3068

TUB & SHOWER DOOR ENCLOSURES

10 71 13/CRL-8843 EXTERIOR SUN CONTROL DEVICES

11 18 00/CRL-6331 **BULLET-RESISTANT PROTECTION** 

11 46 16/CRL-5592

SNEEZE GUARDS/PARTITION POSTS

#### VISIT THE WORLD of crlaurence.com



- · Access to All CRL Products Through CRL's Easy-to-Use A to Z Product Index
- View All Current CRL Catalogs Online
- New CRL Products and Services
- Technical Articles and Product Support
- Ordering and Shipping Information
- CRL Locations with Addresses, Directions, Phone and Fax Numbers
- Direct E-Mail Connections to CRL Departments
- · Account Policies and Credit Terms
- · A Calendar of Industry Trade Shows

#### CRL Specialty Catalogs - Can be ordered, viewed or downloaded online at crlaurence.com



Architectural Metals AM09





Hardware **AH11** 



Handles LP11



Door Hardware and Supplies SD10



Hospitality & Service Hardware **HS07** 



Architectural Railing Systems **HR11** 



Hardware and Accessories DC07



Transaction and Security Hardware **TH10** 

Glass Bonding System

**GB10** 



#### **CRL Technical Sales Assistance**

C.R. Laurence Company has a Technical Sales Department to assist with design plans and installation questions. Your job can be made easier with the help of CRL's Technical Sales Representatives who are trained in the newest Hardware Systems, and can offer you detailed diagrams and layout sheets. Ask for Extension 7770.